
Homelite® Centrifugal Pumps

- 1 EP 215-1 One of two new self-priming agricultural pumps . Pump body impeller and volute made of
- corrosion-resistant thermoplastic • Handles liquid fertilizers herbicides pesticides and other salt and alkaline solutions which nor hally damage conventional aluminum and cast iron pumps • Engine replaced by a pedestal and drive shaft assen bly allowing choice of driving power source • Output capacity is variable up to 6 000 g p h through a 112 suction discharge . Total head up to 110 • Carbon-ceramic shaft seals with stainless steel and Buna N rubber* parts . Weight - 10 lbs (pump
- 2 EP 220-1 This model also gives you a choice of driving power source such as electric motor or PTO shafts • Variable output capacity up to 9 600 g p h with a 2 suction discharge • Rugged injection molded thermoplastic pump body impeller and volute easily handles herbicides pesticides and other salt and alkaline solutions • Self priming design has built in check valve to provide much repriming after pump shutdown
- Disassembles with a screwdriver • Shaft seals have stamless steel and Buna N rubber* parts • Total head up to 110 • Weight 10 lbs (pump only)
- 3 AP 215-1 Rugged thermoplastic pumps are ideal for farm and industrial designed to pump liquid fertilizers herbicides pesticides and other salt and alkaline solutions • High output capacity of 6 000 g p h through a 112 suction discharge • Four cycle single cylinder engine develops 3 h p
 • Automatic rewind starter • Magneto ignition for fust starts. • Pump impeller
- volute and body reinforced polyester thermoplastic to resist internal corrosion • Self-priming design uses built in check valve and carbon ceramic shaft seals with stainless steel and Buna-N rubber* parts • Weight 32 lbs
- 4 AP 220-1 Economical to operate and with an output capacity of 8 400 g p h with a 2 suction discharge Idea; for pumping liquid fertilizers and pesticides . Pump body impeller and volute are reinforced polyester thermoplastic to resist corresion • First self priming design with check valve gives a 5 ft - lution after 15 sec • Total head up to 94 ft. Carbon ceramic shat seals in ade of stainless, lect and Bena N rubber* • Powered by a 4 cycle single cylinder engine with splash type lubrication. High voltage magneto ignition system. • Wa-hable foam air cleancr • Weight 32 lbs

AGRICULTURAL PUMPS




SALE List \$189.00

1 EP 215-1



SALE List \$198.00


2 EP 220 1



SALE

List \$249.00


3 AP 215-1



SALE List \$274.00

4 AP 220-1

IN STOCK ITEMS ONLY



Model XLS11/2 (11/2')

- Pump

 Cast aluminum pump end
 Self priming design
 Cast iron open 3-vane
- Vibration-isolated skids · Rubber-cushioned carry
- Engine


 Air cooled Homelite*2 cycle

Suction/discharge nipples

and metal strainer Steel wear plate

Diaphragm type carburetor
 Automatic recoil starter

SALE \$32900 List \$479.00



Model 110SU11/2 (11/2")

- Pump

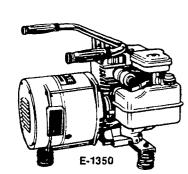
 Cast aluminum pump housing

 Cast iron 3-vane impeller
- Self priming design
 Suction/discharge nipples
- Carry handle Steel wear plate
 Cast iron impeller housing
 - Engine
 2 hp 4-cycle engine
 Automatic recoil starter

SALE \$29900

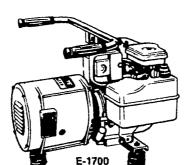
List \$389.00

NERATORS



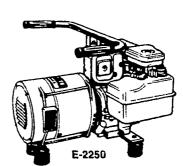
SALE \$329.00

> List \$465.00



SALE \$399.00

> List \$545.00



SALE \$499.00

> List **4655.00**

EMERGENCY STANDBY POWER

FOR THE HOMEOWNER

Run Your Furnace, Freezer, Refrigerator, Lights, TV



WE SERVICE