Hog Markets

Lancaster **Feeder Pigs**

3

`)

•

Lancaster, Pa. Tues., October 2, 1979

This Week 1266 Last Tuesday **£168** Compared to last Tuesday, feeder pigs 5.00-10.00 lower,

extremes 15.00 lower on US 1-2 30-50 lbs. All pigs weighed mostly decline on weights on arrival and sold by the under 500 lbs. US 1-3 300-450 hundred weight. US 1-2 226 head, 24-39 lbs.

69.00-76.00; 484 head 40-49 32.00-32.50. lbs. 62.00-71.00; 94 head 50-59 lbs. 60.00-62.50; 76 head 60-69 lbs. 55.00-58.00; 13 head 76-77 lbs. 46.00-47.00.

US 2-3 42 head 27-39 lbs. 68.00-75.00; 88 head 40-49 lbs. 51.00-56.00; 69 head 50-70 lbs. 55.00-57.00.

New Holland Hogş

New Holland, Pa.

Mon., October 1, 1979 **Hog Auction**

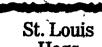
1942

1807

Today	
Last Monday	
Last Year	

1590 TREND: Compared to last Monday barrows and gilts mostly 2.00 lower.

BARROWS AND GILTS: US 1-2 200-240 lbs. 38.50-39.00, Few 39.00-39.50; Few Sales US 1 205-245 lbs. 40.00-41.00.



Hogs October 4, 1979

HOGS: 7500. Barrows & Feeder Pigs gilts moderately active, 75 to mostly 1.00 lower. US 1-2 210-240 lbs. 36.25-36.50; 200-210 lbs. 36.00-36.25; US 1-3 230-270 lbs. 35.50-36.25. SOWS: 50-1.00 lower.


> lbs. 29.50-30.50; 450-500 lbs. 31.00-31.50; Over 500 lbs.

Lancâster 🗤 Hogs

Sat., September 29, 1979 Total 1325 head. U.S. No. 1, 200-235 lbs. 42.50-44.00; U.S. No. 1-2, 200-240 lbs. 39.50-40.50; No. 2-3, 200-250 lbs. 38.50-39.25; lightweights 170-185 lbs.

32.00-35.25. Mon., October 1, 1979 BARRÓWS AND GILTS: US 1-2 200-245 lbs. 38.75-39.50, few 39.50-40.60; US 1 210-235 lbs. 40.75-41.50; US 1-3 230-270 lbs. 38.00-38.75.

Wed., October 3, 1979 BARROWS AND GILTS: US 1-2 200-240 lbs. 38:50-39.00 few 39.00-39.50; US 1 205-235 lbs. 40.50-40.75; US 1-3 230 260 lbs. 38.00-38.50.



Hogs October 4, 1979

Peoria

HOGS: 4000 - Currently about 400 head under estimate. Barrows & gilts active. early sales mostly 1.00 lower. US 1-2 210-245 lbs. 35.50-36.25, mostly 35.50-36.00; US 1-3 230-260 lbs. 35.00-35.50.

SOWS: 1.00-2.00 lower. US 1-3 325-450 lbs. 30.50-31.50; 450-650 lbs. 31.50-32.00, few 32.50.

Indianapolis Hogs

Thurs., October 4, 1979 HOGS: 1600. Barrows & gilts slow, opened fully 1.00 lower. US 1-2 200-240 lbs. 35.75 to mostly 36.00.

SOWS: Active, 1.00-1.50 lower. US 1-3 300-450 lbs. 29.50 to mostly 30.00; 450-600 lbs. 32.00-32.50.

Vintage Hogs

Paradise, Pa. Saturday, September 29 Total 1086 head. All prices per hundredweight.

No. 1-2, 210 to 245 lbs, 41.50-42.75; No. 2-3, 210 to 245 lbs. 39.00-41.00; sows 28.00-32.00; boars 26.00-27.50.

Wednesday, October 3 Total 562 head.

No. 1-2, 210 to 245 lb. 39.00-39.75, No. 2-3, 210 - 240 lbs. 38.00-39.00; lightweights, 38.00-39.00; heavyweights, 38.00-39.00; sows 27.00-32.00; boars 26.00-28.00.

New Holland Feeder Pigs

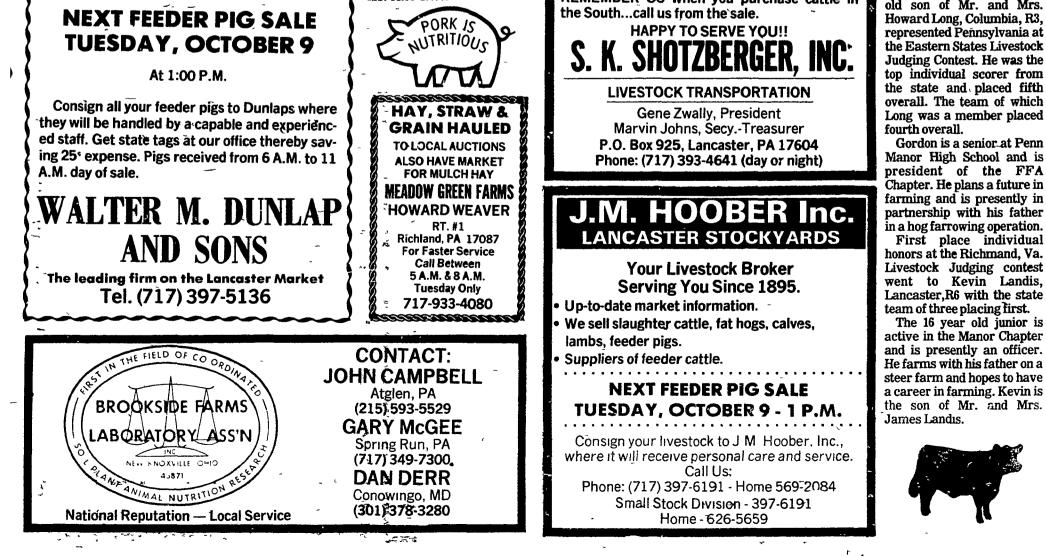
New Holland, Pa. Wed., October 3, 1979

Feeder Pigs Today 1927 Last Wednesday Last Year Compared to last Wed-

nesday feeder pigs 5-10.00 lower, although about 120 head US 1-2 47-50 lbs. steady. All pigs weighed on arrival and sold by the hundred weight.

US 1-2 413 head 23-39 lbs. 51.00-64.00; 118 head 47-50 lbs. 77.00-79.00; 296 lbs. 40-49 lbs. 53.00-60.00; 188 head 50-59 lbs. 50.00-67.00; 81 head 60-82 lbs. 45.00-54.00.

US 2-3 234 head 24-39 lbs. 44.00-63.00; 173 head 40-60 lbs. 50,00-59.00; 47 head 60-98



Pa. Grain

October 1, 1979

Compared with last Monday's market for Southeastern, Central and South Central, Pa .: Corn steady to 20 cents

lower. Wheat mostly steady. Barley & Oats steady to strong. Old Ear Corn steady to \$5 lower. New Ear Corn small amount on market.

Oct.

Prices paid delivered to dealers dock. (All prices per bushel, except Ear Corn per ton.)

Southeastern Pa.

Corn No. 2-y range 2.79-3.05, average 2.94; Wheat No. 2 range 4.00-4.41, average 4.16; Barley No. 3 range 1.75-2.10, average 1.93; Oats No. 2 range 1.30-1.58, average 1.44; Old Ear Corn range 77.00-85.80, average 82.67; New Ear Corn range 53.00-61.00. average 56.50.

Central Pa.

Corn No. 2-y range 2.75-3.20, average 2.94; Wheat -No. 2 range 3.80-4.20, average 3.94; Barley No. 3 range 1.70-1.95, average 1.84; Oats No. 2 range 1.30-1.50, average 1.42; Gram Sorghum No. 2 range 2.40-3.00, average 2.70; Buckwheat range 7.00, average 7.00; Old Ear Corn range 80.00-85.00 down to -73.00, average 79.67; New Ear corn range 53.00-65.00, average **59.00.**

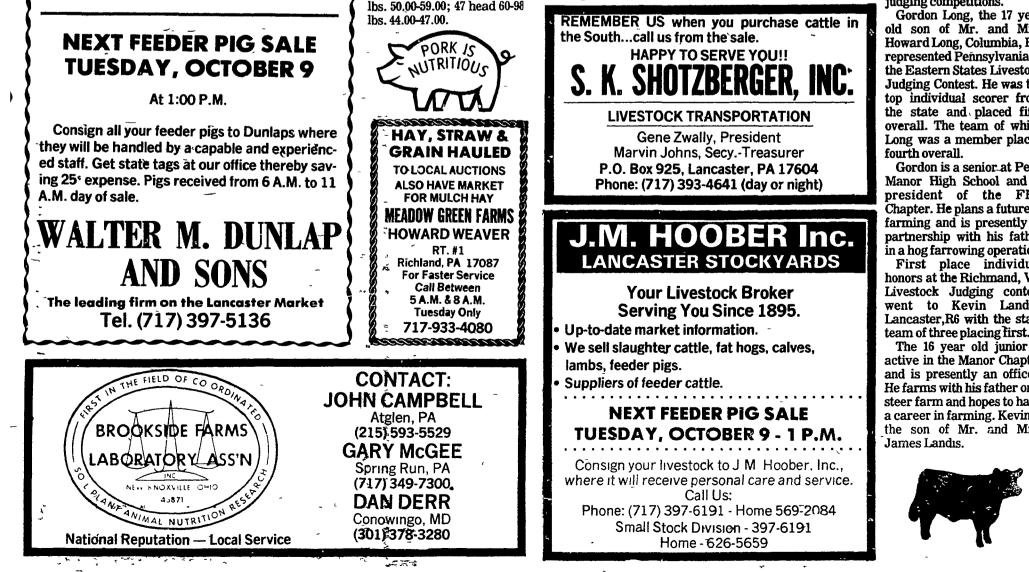
Corn No. 2-y range -2.55-2.85, average 2.73; Wheat and Potatoes are higher. No. 2 range 3.80-4.15. average 3.92; Barley No. 3 range 1.75-2.00, average 1.82; Oats No. 2 range 1.50-1.70, average 1.59; Old Ear Corn range 65.00-80.00, average 74.91.

Western Pa.

Corn No. 2-y range 2.50-3.00, average 2.79; Wheat No. 2 range 3.75-3.95, average 3.83; Barley No. 3 range 1.65, average 1.65; Oats No. 2 range 1.25-1.50, average 1.34 down to -1.00; Old Ear Corn range 70.00,

Southeastern, Central and

Corn No. 2-y range 2.75-3.05, average 2.91; Wheat 1.60, average 1.46; Old Ear average 79.59.



Lancaster Farming, Saturday, October 6, 1979-3

Chicago Grain Futures

(Closing Bids as of Thursday, Oct. 4, 1979)

Corn	Wheat	Soybeans	Soybean Meal	
			191.50	

Nov.			7.13½	
Dec.	2.901/2	4.68		196.70
Jan.			7.291/2	199.00
Mar.	3.04	4.82	7.48	203.00
May	3.13	4.89	7.62	205.50
July	3.181/2	4.80	7.72	208.50

Trend - Corn is lower, Wheat is lower, Soybeans are lower, Sovbean Meal is lower.

Market Provided by Commodity Department **Reynolds Securities, Inc.**

Futures Trading

Closing Bids as of Thursday, October 4, 1979

	Chicago Cattle	Chicago Hogs	New York Maine Potatoes	Chicago Fresh Eggs
Oct.	67.95	34.70		45.70
Nov.	,	.	6.21	54.50
Dec.	71.82	36.15		59.50
Jan.	· · · · · · · · · · · · · · · · · · ·			57.25
Feb.	71.60	38.70		
Mar.			7.62	
Apr.	71.70		9.70	·····
May			10.51	
June	72.75	41.10		
Through	Cattle and large	Lloga or	a lower Er	da one lemen

Trend - Cattle are lower, Hogs are lower, Eggs are lower

Market Provided by Commodity Department Reynolds Securities, Inc.

U.S. Inspected Livestock Slaughter

Estimat	ed Daily Live Ider Federal I	stock Slaughte	:Г
CATTLE	CALVES	HOGS	SHEEP
Week to Date		,	
453,000	35,000	1,410,000	80,000
Same Period Last W	eek	_,,	00,000
462,000	37,000	1,378,000	79,000
Same Period Last Y		-,010,000	,
558,000	50,000	1,193,000	81,000
Market courtesy o	f USDA.	1,100,000	01,000

Penn Manor FFA'ers win top awards

MILLERSVILLE-Two P. were recently honored with enn Manor Future Farmers awards in separate livestock judging competitions.

Gordon Long, the 17 year old son of Mr. and Mrs. Howard Long, Columbia, R3, represented Pennsylvania at the Eastern States Livestock Judging Contest. He was the

2207 1465 average 70.00. South Central Summary

No. 2 range 3.80-4.27, average 4.03; Barley No. 3 range 1.75-2.00, average 1.88; Oats No. 2 range 1.30-Corn range 75.00-85.00,