EAST EARL, PA. Shady Maple Lawn & Garden, Inc. PHONE 1717-354-4988

\*\*\*\*\*

LOCATED 1 MILE EAST OF BLUE BALL ON RT 322

(Formerly Dosch's Cycle Shop)

Hours: Mon., Wed., Thurs. & Fri 8 AM to 9 PM Tues. & Sat. 8 AM to 5 PM

APRIL 30 THRU MAY 5

We Invite You To Our First OPEN HOUSE Of Our Lawn & Garden Center.

TAKE ADVANTAGE OF OUR BIG:

OFF OUR ALREADY DISCOUNTED PRICES

THE 10% OFF INCLUDES **EVERYTHING WE SELL (Excluding Our Service Work or Parts.)** 



HOT DOG **AND COKE** 

<sup>2</sup> Liter Coke . . . . **79**¢

DON'T FORGET TO REGISTER FOR ANY ONE OF THE FOLLOWING PRIZES:

- ★ 1st Prize 19" I.H. Lawn Mower
- **★ 2nd Prize Toro Cordless Trimmer**
- ★ 3rd Prize 1 bag of our Green Gold Lawn Fertilizer.
- ★ 4th Prize 10 winners will receive a bag of our Greenlife Bark Mulch.

DRAWING FOR PRIZES - MAY 5th

# WE HAVE A FULL LINE OF THE FOLLOWING LAWN & GARDEN EQUIPMENT

**GREEN GOLD LAWN CARE PRODUCTS** 

EOLO

cotn

**NOW ON SALE** 



**SHADY MAPLE LAWN & GARDEN** R D #2, East Earl, PA

**WE HAVE A FULL** LINE OF GREENLIFE **BARK MULCHES** 

## Put muscle in your mowing

with International®

Cadet Riding Tractors for medium to large suburban lawns 8 models, 8 to 16 hp gear drive or hydrostatic trans mission Cub Cadet Tractors with choice of mowers Cadet Tractors with mower as As icw as 339

Cadet®Riding Mowers for lawn cutting and other yard chores 5 or 8 hp 32 and 28 'single or double blade cut Optional 5 bu catcher Rugged IH construction



International Power Mowers for small lots and follow up Choose deluxe 21", standard 21 '(both self propelled) or economy 19' model Each starts easy works fast and has vacuum action for a clean even cut

As low as \$ 179



FOR PROFESSIONAL RESULTS, TRUST A SEASONED HAND **SHADY MAPLE LAWN & GARDEN** R D #2, East Earl, PA



SHADY MAPLE LAWN & GARDEN




SHADY MAPLE LAWN & GARDEN



low, low price

### **BUDGET MOWER**

Big performance and features 3 HP engine, recoil starter, all-steel deck with full baffles, 4-position wheel height adjustment, 20-inch cut, 7-ınch wheels, folding handle Why pay more?




Stihl\* Model 015AV

STIHL

Stihl® Chain

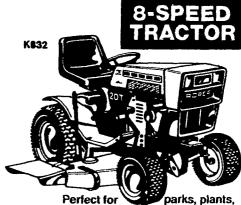
Saws

Proven To Be A Leader In The Industry.



**WE HAVE A FULL SERVICE** DEPARTMENT **FOR ALL** LAWN **AND** GARDEN **EQUIPMENT** 





large estates and farms. Twin cylinder Onan engine, Extra heavy duty frame. Deluxe padded, adjustable seat. Big turf saver tires. Bead and seal rims. Adjustable tie rods. Key start automotive ignition. Low tone muffler. Maintenance minder. Large 3 5 gallon fuel tank. Clutch/brake combination. And much more!