

Sale prices good only through Sat., Feb. 17, 1979

Reg 829 99 'SAVE 110 00 22501-258


10 H.P. 36"


Rear Discharge
The newest innovation in riding lawn mowers Grass clippings are ejected of the rear instead of the side to prevent clogging includes electric starter alternator sealed beam headlights twin blades for 36 cut gas and ammeter gauges, and rack and pinion steering Trailer type lawn sweeper for above 22499-258 109.99



4 Pt. Barb Wire

121/2 gauge, 4 pt wire 5" spacing 80 rod spools Made in USA





5 Panel Steel Gates

48" high gates with panels made of heavy 22 gauge galvanized steel. Gates are 4" shorter than listed to compensate for hinges and latch. Complete with screw hooks, hinges, and slide hatch.

26⁹⁹

SALE

2999

SALE

3499

SALE

3799

17686-253 Reg. 34.89

17687-253 Reg. 38.99

17676-253 Reg. 44.49

17677-253-Reg. 49.59



Reg. 28.47/SAVE 8.50 22552-181

Power Pull

Use as a hoist, winch or puller, 12 ft. lift, 3/16" cable, 18:1 leverage Suggested load capacity ½ ton.

SAVE \$30.00 Seeders

Power take off driven with flexible drive shaft. Easily operated from the tractor

3 Bushel

24856-221 Reg. 189.99

5 Bushel 24855-221 Reg. 219.99

Trailer Type

16440-100 200 Gal. Reg. 769.99

Now **679**99

16551-100 300 Gal. Reg. 899.99

Now **789**99

16560-100 500 Gal. Reg. 1219.99

Now 106999

Side Mount Sprayers

16593-100 300 Gal. Reg. 659.99

Now **584**99

16564-100 400 Gal. Reg. 759.99

Now 66999

Heavy Duty 3 Point Hitch Sprayers


16521-100 150 Gal.

Reg. 589.99

Now **519**99

16714-100 200 Gal. 18999 Reg. 639.99

Now 55999




9" Post Hole Digger

Reg. 314 99 / SAVE 80 00 20227-157

12" Post Hole Digger

Three point hitch hookup, frame made of high strength steel tubing, gearbox has special alloy gears. Maue to



Reg 284 99 / SAVE 35 00 25402-293

High Pressure Washer

Handy cart mobility 500-600 psi, computerized mixing for easy cleaning and spraying. Built-in tank eliminates the need for bottles, etc. Special duty 3/2. Hp motor. 5-way valve selects cleaning phase desired 100% chemical, metered chemical, rinse tank filling, and off. 2 gpm pump 6 ft grounded power cord 35½" high, 15½" wide, 18¾" deep. Requires 15 amps power at 115 volts.

COME IN AND SEE THE MANY SPECIALS **GOING ON RIGHT NOW THROUGHOUT OUR STORE!**

WE RESERVE THE RIGHT FOR PRINTING ERRORS.

FARM & FAMILY CENT

LANCASTER

1570 Manheim Pike, Hwy. 72 North Ph: 717-569-0111 Sale Hours: 8 to 6:00 Monday - Thursday

8 to 6 Friday; 8 to 5 Saturday

CHAMBERSBURG

1351 Lincoln Way East Ph: 717-264-8282 Sale Hours: 9 to 6 Monday - Thurs. 9-9 Friday 9-5 Saturday