
WEAVERLINE BATTERY POWERED CARTS

TWO SIZES: 24 BUSHEL MODEL 223 30 BUSHEL MODEL 224






FEED SILAGE EASIER . . . FASTER

Weaverline's self-propelled self-unloading feed carts save half the time of manual feeding. Choose the big Model 224, 30 bushel cart for big barns. Tight corners? Choose the compact Model 223, 24 bushel cart. Both Models are only 33" wide to fit thru most any doorway. Because Weaverline takes the electric


route, you get the job done quietly, without noxious fumes.

Go Weaverline for safety reasons too! Cart stops instantly if operator lets go of traction clutch . . . or if cart bumps against him in reverse travel. Sturdy bumper protects cart from damaging impacts.




6-speed control for the flow you want

Fingertip control rod at right handle has 8 positions—for starting augers and beaters and for 6 different control speeds. The Cart features high-low shift for both forward and reverse travel. U-Bar is the traction clutch; pull and cart goes, release and it stops. Knob at center activates augers.



Simple, trouble-free feeding action

Three upper augers serve as beaters to keep silage from bridging and assure steady downward movement. Bottom auger is the feeder, forcing silage out to the left and into the manger. Delivery chain and crossbars push the silage forward into the augers.



Easy servicing with roll-out power pack

View shows two of four 6-volt batteries mounted in an easy-access drawer. Slides to the right for servicing batteries shown.... then out the opposite side for servicing the other two. A special plug receptacle is located at the base of the control box in rear of cart-right where you want it for convenient recharging of the power pack between feedings.

CALL YOUR LOCAL DEALER AND GO THE WEAVERLINE WAY

TED HIRSCH COMMERCIAL & FARM REFRIGERATION SERVICE

R.D. #1, Box 44 Montrose, Pa. 18801 Tel. 717-278-3607

PEOPLES SALES & SERVICE Oakland Mills Pennsylvania 17076

Pennsylvania 17076 Tel. 717-463-2735 SWOPE & BASHORE

R.R. 1

Myerstown, Pa 17067 Tel. 717-933-4138

HAUGH EQUIPMENT R.R. 4 Brookville, Pa. 15825 Tel 814-849-5546

SYSTEMA FEED SERVICE R.D. #3, Box 540N Sussex, N.J. 07461 Tel. 201-875-5449

M & M BARN SALES & SERVICE R.D. 1 Westfield, Pa. 16950

Tel. 814-334-5504 TROUT SPRING FARM

523 Willow Road Lancaster, Pa. 17601 Tel. 717-299-2536

DONALD B. MARTIN

MARTIN EQUIPMENT CO. R.D. #8, P O Box 219 Chambersburg, Pa. 17201 Tel. 717-263-3505

EDGEFIELD FARM R.R. 2 Quarryville, Pa. 17566

Quarryville, Pa. 17566 Tel. 717-786-3897

C. J. WONSIDLER BROS.

R.R. 1 Quakertown, Pa. 18951 Tel. 215-536-7523

C. J. WONSIDLER BROS.

R.D. 2 New Tripoli, Pa. 18066 Tel. 215-767-7611

JAMES L. PENNEL

Loysburg Pennsylvania 16659 Tel. 814-766-3310

TRI COUNTY FARM & HOME CENTER

R.R. 1 Bloomsburg, Pa. 17815 Tel. 717-437-3440

HISTAND'S FARM & HOME CENTER

R.D. #1, Box 231 Rome, Pa. 18837 Tel. 717-744-2371

BRANDT'S FARM SUPPLY, INC.

601 E. High St. Elizabethtown, Pa. 17022 Tel. 717-367-1221

ISENBERG & SMITH FARM EQP. S. & S. R.D Alexandria, Pa. 16611

Tel. 814-669-9109

GEORGE A. NELLER CARAGE

R.R. 1 Tyrone, Pa. 16686 Tel. 814-684-3218

R. E. SMELTZER EQUIPMENT

R.R. 1, Box 253 Centre Hall, Pa. 16828 Tel. 814-364-9353

SOMERSET FARMERS SUPPLY 201 S. Pleasant Avenue

Somerset, Pa. 15501 Tel. 814-443-2841 PAUL DOTTERER FARM EQUIPMENT

R.D. #2, Box 505 Mill Hall, Pa. 17751

Tel. 717-726-3471

Barn and Feed Lot

Equipment

RYDER SUPPLY CO.