## Crafts

# Do traditional glazing technique on greenware




Some of Barbara's other sgraffito ware which is on display in Taylor Mansion Pottery is shown here.

Visitors are welcome to see her crafts "by chance or by appointment."

By JUDY MITCHELL

Berks Co. Reporter ROBESONIA - Barbara

the outskirts of



Barbara illustrates the proper way to hold a plate while applying a sgraffito design.

215 EAST FULTON ST.

Turn East Off N Lime St between Chestnut & Walnut

MON. thru FRI. 7:30 to 5:00

SAT. STORE HOURS 7:30 to 12:30

## **FALL SEEDS**


WHEAT - Certified Redcoat
Certified Arthur 71 **Certified Abe** 

BARLEY - Certified Pennard Speltz - Winter Rye - Timothy

## **BLACK TRENCH SILOS**

16'-20'-24'-28'-32'-40' Widths x 100 ft. 12 ft.-14 ft.-16 ft.-20 ft. Silo Covers

Tomato Baskets 5/8 bu.



CATCH **SOUIRRELS RABBITS GROUND HOGS** COONS—CHIPMUNKS FOX—CATS—PIGEONS

IIMAL TRAPS

designs familiar to the Pennsylvania Germans

Lester who produces the slip ware displayed in a small gift shop in the Breininger home, work on their crafts in a separate building which originally served as the creamers where the furnace workers came daily for their milk There, after gathering raw clay from meadows and streambeds the way the old Pennsylvania pottery makers did, the Breiningers fashion the pottery items they then design

'Sgraffito," Barbara points out, is an Italian word which does not actually name a "craft" but rather a "technique" of decorating which is produced by scratching through a surface layer of glazing to reveal a different colored ground The effect is a recessed design as opposed to the flat or raised, painted-on design commonly seen on ceramic

Although she concentrates on Pennsylvania tradition in practicing her art, Barbara emphasizes that "sgraffito is as versatile as you are "The redware she works on and the designs she creates are essential to the reproduction of the traditional red and yellow Pennsylvania folk pottery, but greenware (unfired pottery) purchased from any ceramic shop may be substituted for the handmade pottery she uses, and her decorating technique can be adapted to any contemporary design.

Equipment

Having selected a suitable Barbara and her husband redware or greenware container (she recommends a plate for beginners because of ease in handling). you will need a tool for scratching your design Sgraffito tools may be purchased in most craft shops, but if you do ceramic work, your cleaning tool will do the job

The engobe (also called underglaze) needed is also available in craft or ceramic shops, and the colors selected will depend on personal preference and on the type of material you choose to work with Bar-

bara uses a yellow engobe as her primary base with small amounts of green for added highlight when designing her red clay items in the Pennsylvania German tradition If you are working on greenware from a ceramic shop you can select any two colors you like, or even two shades of one color, but Barbara does recommend that medium to dark colors be used on greenware. which will turn white after firing (A note for anyone not familiar with working with ceramics, the color of the raw greenware you buy and the glaze as it appears when

[Continued on Page 59]

# More & More Farmers are changing to McNess. **BEEFSTARTER AS 700**

it contains more Vitamins minerals and costs less than 14 cents per day.


### **MCNESS** THE NUTRITION PEOPLE

CALL COLLECT 215-445-6983



# Hencol® MODEL SS

A NEW TWIST TO TILLAGE! A totally new and different approach to soil management! The Glencoe "SOIL SAVER" creates a non-compacted, "ridged" field that just naturally protects against erosion by wind and water! Instead of simply turning over the soil and leaving it bared to the elements the "SOIL SAVER" opens up the land down deep to catch and hold available moisture. — Controls runoff, holds and stores rainwater for thirsty crops — soil surface is left open and blended with crop residues that protect precious topsoil! Cutting "slicers" cut up heavy stalks, leaves and root crowns and leave the soil ready to be turned under by the helical blades following. Designed so you can work your stubble immediately after harvest, generally without chopping or shredding.



The new twist to tillage.

2750 N. MARKET STREET

PHONE 367-1319: **JOHN KREIDER HOME 367-6039** WARREN SPICKLER HOME 653-4560 ELIZABETHTOWN, PA