
### **Berks County DHIA**

	[Continued from	Page 67)		
	Julia	**	18130	664
	Colanth	**	15821	608
	Melba	11	14630	594
Ker Min Farms	Janet	301	15364	644
	Mary	292	18534	612
	<b>Faith</b>	305	18912	676
	Dee Ann	**	16448	644
	Wickie	**	16184	601
William G. Howerter	Twiggy	**	17060	658
	·Stacey	281	17471	676
	Emmie	305	13341	554
Ralph W. Haag	Tamey	11	13688	550
	Betsy	11	17501	609
Charles Plushanski	Gloria	**	16147	642
	Duster	11	18573	643
	Fuzzy	11	23281	967
	D-11-	11	10770	7/1



## VAN-MAR FEEDS STARTS CONSTRUCTION



New Facilities Are On Their Way At Our Shoemakersville Bulk Feeds & Grain Station

We've started construction of complete new facilities for bulk feed sales . . .

WATCH FOR FURTHER PROGRESS REPORTS IN FUTURE ISSUES!

**VAN-MAR FEEDS** 

Leesport, PA


(215) 926-2121

Lancaster Farming, Saturday, March 6, 1976—69

	Brenda	*1	17948	628
	Paulah	11	23209	794
	Elva	11	15808	566
	Teresa	11	16983	555
	Big Red	11	20378	613
	Beth	11	20397	668
James G. Stutzman	Alice	11	15420	636
	Nellie	11	14902	600
	Mickey	" ,	17452	610
	Ida	II	16697	688
	Kens	*1	13816	555
Swatara Dairy Farm	#120	*1	13913	628
•	#140	11	16444	740
	#189	11	18073	729
Stanley Deisemann	#38	11	13589	586
Lawrence E. Wieder	#135	11	13885	624
Charles D. Moyer	Julie 33	11	18075	688
-	Karen	286	15776	611
	Margret	280	14691	579
	June	305	15430	597
	Bubbles	305	14882	583
Kenneth L. Stutzman	Mary	11	16263	629
Russell H. Haas	Lilly	301	17864	602
	Heidi	305	14641	576
Way Har Farms	#115	11	17660	622

[Continued on Page 70]


# **Butler Gives You a Choice!**



FARMSTED II-Straight Wall

LOOK, INTRODUCTORY CASH **BUILDING SALE** OF BUTLER'S NEW STRAIGHT SIDE BLDG.

Order now, take



FARMSTED I-Slope Wall

\$3,200

Still All Steel 26 gal. metal

#### PUT DOORS WHERE YOU WANT THEM.

**Limited Time Only** 

delivery now or later.	Limited Time Only		und	under \$2.00 fq. ft.	
e		Sq. Ft.	List Price	Cash Price	
60' x 100' x 16' including a Huge 30'W x 15'H o	loor in endwall	6000	\$16,816	\$11,771	
48' x 75' x 16' including a Huge 24'W x 15'H door in endwall		3600	\$10,157	\$7,109	
36' x 75' x 14'		2700	<b>\$</b> 7,563	\$5,294	
24' x 50' x 10'					

Prices Listed Are Galv. Bldgs. F.O.B. Factory

1200

### **Farmill Construction** Repair

Soudersburg, PA PH. 687-7659

PLEASE TEAR OFF AND MAIL TO

BUTLER AGRI-BUILDER

\$2,240

**FARMILL Construction** Soudersburg, PA 17577

including 2 10' x 10' O.H. door openings

Please send me more information about	□ the Butler Farm	nsted Building	
NAME		***************************************	
ADDRESS			
TOWN		ZIP	
STATE	100000000000000000000000000000000000000	COUNTY	

...[Please Include Area Code]