PennAg Spokesman Says Rail Plan Hurts Farmers

Wolgemuth said.

The PennAg spokesman

also challenged the USRA's

method for branch line profitability. He used as an example the Reading to

Columbia branch, a total of

39.65 miles which the USRA

chose to break into four

segments. in determining

costs USRA used the daily

cost of a five man crew on

each segment rather than

"Discrepancies of this sort

tend to discredit other USRA

figures," Wolgemuth stated.

dividing by four.

The United States Railway service Association was asked to reevaluate the impact of its preliminary system plan to restructure ailing Northeast railroads. D. Jay Wolgemuth, Mt. Joy, made the request on Monday when he appeared before an Interstate Commerce Commission in Harrisburg. Wolgemuth is a member of PennAg Industries Assoc., a group of Pennsylvania agribusinessmen, and is chairman of their transportation committee.

Referring to light density rail lines in the state, Wolgemuth said, "It appears to us that the more the needs of agriculture are considered by the planners, the more apparent the reasons become for continuing service to remote areas.'

Wolgemuth pointed out that last year, the U.S. Department of Transportation proposed a plan which would have eliminated rail service to 163 Commonwealth agribusiness firms. The current study would affect only an estimated 56 firms across the state.

These 56 firms responded to a recent PennAg survey of their rail service needs. Some who provided tonnage data said they would increase rail utilization by 54 percent if adequate and consistent service were provided. USRA was urged to check with the firms before reaching their final decision.

Eliminating rail service to these Pennsylvania agribusiness firms and the farmers and communities they serve would mean an economic loss of some \$11.2 million annually, Wolgemuth said. His figures were an extension of a study made by Dr. Thomas R. Kershner of Union College, Bradford County. Five mills in that county were forced to convert to truck transportation for incoming ingredients after tropical storm Agnes wiped out their railroad in 1973. Kershner's study showed that feed costs in the area have risen. The report also indicated that dairy production was adversely affected because some feedgrains became too expensive to use.

"American agriculture and its marketing system are composed of vast and intricate subtleties which relate one to the other and no one really knows for sure what the effect of lost rail

BRUNING

PAINT

I will do your spray paint job right and personally at a more reasonable rate with the latest equipment

BRUNING **COUNTRY SQUIRE**

Phone (AC) 215-445-6186

Couractions against the page of

PHARES HURST RD1 Narvon, Pa. 17555

Reader's Corner

TODAY .. we are thankful . . that the sun came up .. and the rain has ceased .. that the West wind blows into the East.. that roosters can crow, and flap their wings.. that flies are small .. and have no stings ... that Mom sets the table . . and plans the meals . . the youngest does the dishes . . if she so 'feels' .. that the boys were once babies.. but aren't any more . . they eat and they drink . . but they work a lot more . . that the eldest is married to that husband of hers .. now living together for better or worse ... that Heidi has kittens .. and Blackie has one .. Whitey had puppies and Lobo had none . . that a yard has three feet .. but does not walk .. and jars have mouths but cannot talk .. that grass is green .. and roses have thorns .. that

sparrows can chirp .. and the turtle dove mourns ... that trees are tall and made of wood . . some have fruits that are tasty and good ... that clocks have hands ... and some can write . . they point us the time . . by day or night . . that wheels are round .. and holes are hollow ... and roads are made for travelers to follow .. that level isn't flat .. and air isn't seen . . though it fills all the buildings . . and in between .. that doors have hinges .. to open and close.. to keep out the draft .. when the cold wind blows .. that Switzerland is small but it is high .. it's borders touch Europe . . and its top the sky ... that the Swiss harness water . . that flows downhill .. to push rail-cars uphill at will ... that the inclined plane . . of

is used by people far and wide .. our blessings are the 'spiral' type (screw) . . many . . if we pay attention

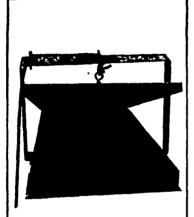
.. the list is so great .. too

Harvey H. Nolt Ephrata R3



Miller's Repair, Bird in-Hand, Ph. 656-7013

WARD



mean,"

OPTIONAL GROUND CONTROL ROOF HATCH Easily operated from ground level for proper release of air during drying and conditioning phases.



NEW HIGHER ROOF RIB 16 supporting angles on 3" ribs plus 35° pitch increases roof strength without costly trussing.



RING Standard on 24' diameter and

larger, it is laced through each roof rib to provide a safe, rigid foothold and add strength to roof.




OPTIONAL AUTOMATIC AIR VENT

Louvers open and close automatically providing air outlet when pressure requires and moisture protection when fan is not in operation.



LARGER FILL CAP Has wide, heavy gaug 39" opening allows access and provides four times as much haust area.



CORRUGATED SEAL DOOR WITH SWING-AWAY INNER DOOR

Provides convenient access. All-welded construction and corrugated frame gives extra strength and an airtight seal.

TORNADO FANS AND

Fast and sure grain condition-

ing at the flip of a switch.

Newly engineered fans and

heaters assure efficient drying

air regardless of weather con-

ditions. Available for natural

The state of the s

HEATERS


or LP gas.

SERVICE FREE.

PUSH-BUTTON

OPERATION





OPTIONAL AERO-DYNAMIC TRANSITION **UNITS WITH**

CORRUGATED COLLARS Single and double. Perfectly matched to bins. Provide a proficient air delivery. Double units have dampers for single bin use.




RUGGED TIE DOWN BRACKETS

Assures lasting stability. No drilling necessary. They bolt directly to bin wall. Foundation anchors and J-bolts included as standard.

SOLID DOUBLE BOLTING

Provides more rigidity and moisture protection at vertical seams. Sidewalls have 1.25 ounces zinc per sq. ft., providing long life and durability.





OPTIONAL BIN STE Heavy gauge, solid su

FACTORY DIRECT SALES

GAP, PA PHONE (71) SALES & SERV