# Farm Price Index Up 6 Points, Price **Paid Up 5 Points**

Received by Farmers increased 6 points (3 percent) to 181 percent of its January-December 1967 average during the month ended August 15, 1974, according to the USDA's Crop Reporting Board. Contributing most to the increase were higher prices for corn, soybeans, cattle, hogs, wheat, and eggs. Lower prices for potatoes, lettuce, calves, and apples were only partially offsetting. The index was 27

The Index of Prices points (13 percent) below the to the net change: record high set a year earlier.

The Index of Prices Paid by Farmers for Commodities and Services, Interest, Taxes, and Farm Wage Rates for August 15 was 173, up 5 points (3 per cent) from mid-July. Sharply higher feed prices contributed over two-thirds of the index rise. The index was 22 points (15 percent) above August 1973. The following contributed most

## Sweet` Bulky Makes Dairy **Rations** even Better

Sweet Bulky really knows how to impress today's dairyman. It's ingredients, minerals vitamins beet pulp, dehydrated alfalfa meal AND MOLASSES tell the story and make the feed It's sweet and bulky just like the name implies. When mixed into daily lations, Sweet Bulky increases feed intake because it makes feed taste better and makes it more digestible Wayne Sweet Bulky increases intake and, by so doing, increases production

HERSHEY BROS.

**GRUBB SUPPLY CO** 

#### Prices Received by Farmers

#### Feed Grains and Hay

The index of prices received by farmers for feed grains and hay increased 36 points (15 percent) to 269 (1967-100) during the month ended August 15. Record high prices were received for corn, oats, barley and grain sorghum. Corn, at \$3.37 per bushel, was up 46 cents from a month earlier and 69 cents from August 1973. Advances of 13 to 22 percent were recorded for the other feed grains, while hay, at \$51.10 per ton, was up 6 percent from a month earlier. The August index was 60 points (29 percent) higher than a year earlier.

#### **Oil-Bearing Crops**

The index of prices received for oil-bearing crops advanced 43 points (20 percent) to 259 during the month ended August 15. Soybeans, at \$7.55 per bushel, were up \$1.45 from a month earlier but still \$1.44 below August 1973. Flaxseed prices rose \$2.20 per bushel during the month to equal the previous record \$10.80 of March 1974. Marketing of the 1974 crops of peanuts and cottonseed began during the month at record high prices. Cottonseed, at \$105.00 per ton, was \$19.00 above August 1973. Peanuts, at 17.7 cents per pound, were 2.7 cents above August a year earlier. Compared with August 1973 the index was down 16 points (6 percent).

#### **Meat** Animals

The index of prices received by farmers for meat animals increased 6 points (4 percent) to 169 during the month ended August 15. The index rise reflected higher prices for beef cattle and hogs. Lower calf and lamb prices were only slightly offsetting. Both hogs and beef cattle registered gains of \$1.60 per cwt during the month - beef earlier the index was down feeder livestock and building 83 points (33 percent).

#### Potatoes, Sweetpotatoes, And Dry Beans

The index of prices received for potatoes, sweetpotatoes, and dry beans declined 55 points (18 percent) to 259 during the month ended August 15. primarily responsible for the index decline although prices were also lower for dry edible beans and sweetpotatoes. Growers received an average of \$4.97 per cwt for potatoes, a decline of \$1.37 from a month earlier. Dry edible bean prices dropped \$2.20 from the previous month and sweetpotato prices were off \$1.70 per cwt.

for poultry and eggs increased 10 points (7 percent) during the month to 146. Higher egg prices accounted for most of the increase. Egg prices gained 4 cents to average 47.2 cents per dozen. Chickens excluding broilers averaged 8.4 cents per pound, almost 1 cent higher than a month earlier and turkeys at 26.6 cents were up 3.5 cents. Broilers were unchanged at 20.4 cents. The index was 87 points (37 percent) below a year ago.

**Commercial Vegetables** The index of prices received for commercial vegetables declined 14 points (10 percent) to 131 during the month ended August 15. Lower prices for lettuce and celery were primarily responsible for the index decline. Lower cabbage, tomato, cantaloupe, and sweet corn prices also contributed to the index drop. Partially offsetting were higher prices received for onions, watermelons, and green peppers. This moth's index was up 5 points (4 percent) from a year earlier.

**Prices Paid By Farmers** The index of prices paid by farmers for commodities and services for mid-August was 172 percent of its 1967 average, up 6 points (4 percent) from mid-July and 23 points (15 percent) above a year earlier.

**Production Index** 

**Up Sharply** At 178, the August 15 index of prices paid by farmers for production goods was up 8 points (5 percent) from a month earlier. Higher prices for feed accounted for most and fencing materials also contributing. The index was 21 points (13 percent) above

#### August 1973. Feed

The mid-August index of prices paid by farmers for feed was 208 percent of its 1967 base, 17 percent above Lower potato prices were last month and 7 percent above the previous record high reached in August last year. While all feed prices increased from a month earlier, feed grains and mixed livestock and poultry feeds contributed most to the index rise.

#### **Building and** Fencing Materials

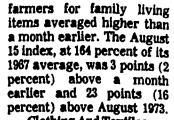
The prices paid by farmers at mid-August for building and fencing materials Poultry And Eggs averaged 4 percent higher than in mid-July. Metal and masonry products accounted for most of the increase. Lumber prices averaged slightly lower. The index was 29 percent above a year earlier.

#### Feeder Livestock

The index of prices paid by farmers for feeder livestock increased 3 percent during the month ended August 15, to 138. Feeder cattle and calves were responsible for most of the index increase. The index was 38 percent below mid-August last year.

**Family Living** Index Higher

Prices for all components of the index of prices paid by

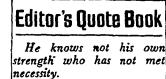


**Clothing And Textiles** Mid-August prices paid for clothing and textiles were about 4 percent above the previous month. Increases were reported for all items surveyed. Clothing and textile prices averaged 19 percent more than August a year ago.

#### Food And Tobacco

August 15 prices paid by farmers for food and tobacco averaged <sup>1</sup>/<sub>2</sub> percent above mid-July. Prices for most items were higher, with meats and sweets showing the sharpest price increases. Vegetable prices averaged lower. Prices were 12 percent above a year earlier. Household Furnishings


Mid-August prices for household furnishings averaged 2 percent more than a month earlier. Prices were up for all types of furnishings. Since August last year prices increased 13 percent.



-Ben Johnson



Write or call for a list of Local Dealers



### Tramisol® gets them all

Reinholds STEVENS FEED MILL INC. Stevens, Pa HAROLD H. GOOD Terre Hill POWL'S FEED SERVICE R D 2, Peach Bottom	Elizabethtown PARADISE SUPPLY Paradise VAN-MAR FEEDS INC. Leesport, Pa MOUNTVILLE FEED SERVICE R D 2, Columbia	cattle prices averaged \$36.60 per cwt and hogs \$36.10. Steer and heifer prices ac- counted for most of the beef cattle increase as prices averaged \$40.30, \$2.10 higher than a month earlier while slaughter cows, at \$24.00, were up 40 cents. Calf prices were down \$2.20 to average \$34.30. Lamb prices were off 20 cents at \$38.00 but sheep, at \$10.60, averaged 20 cents more than in mid-July.	of the index increase with Products available from your local FEED and FARM SUPPLY DEALER serviced S New Hollard by Supply Company	all 9 major stomach, in Don't Guess How Mu on body weight only- about how many and are present All the worma AVAILAB FAVOI	-eliminates guessing
BRANDT'S MILL SADDLERY SHOP 830 Maple St Lebanon Pa 17042 ROHRER'S MILL	H. M. STAUFFER & SONS, INC. Witmer DUTCHMAN FEED	Compared with a year ROBERT GUTSHALL (717) 933-4616	GUIGH	ALL'S	New Negley-Miller Silos
R D 1, Ronks <b>JE'MAR FARM</b> Supply INC. Lawn — Ph 964 3444	MILLS, INC. R D 1, Stevens CHARLES E. SAUDER & SONS R D 1 East Earl	Lancaster Pipe & distributors Acorn unloaders bunk feeders		Pa. 17567	silo blowers conveyors barn cleaners calf stalls
WHITE OAK MILL R D 4 Manheim Wayne FEEDS Wayne HEALTH Alas	USE WAYNE ANIMAL HEALTH AIDS TO KEEP YOUR LIVESTOCK AND POULTRY HEALTHY Drink More Milk	tube feeders generators chute hoppers Self Unloading Silage Ca Cattle and hog feeders Automatic roller mills		14), 24" impeller	free stalls cow mats barn fans Ritchie water fountains