
20-Lancaster Farming, Saturday, January 19, 1974




Combat Noise there is Pollution At Home —Ha

When you hear the word pollution you probably think of air pollution. But noise pollution can sometimes be even more common than air pollution. Some people think the way to solve the noise problem is just to get used to it. The fact is, that those people no longer bothered by noise in their homes may not be adapting to it—they may be experiencing a hearing impairment.

Here are some suggestions to help you make your home a quieter place in which to live.

--Use noise-absorbing materials on floors, especially in areas where



Choose from 5 models to match your harvest rate. Capacities vary, by model, from 183 to 435 bushels per hour.

M. K. HOKE ESTATES 148 So. Main St. Manheim, Pa. Phone 665-226 3 there is a lot of traffic. —Hang heavy draperies over the windows closest to outside noise sources.

-Put rubber or plastic treads on uncarpeted stairsthey're safer, too.

---Use upholstered rather than hard-surfaced furniture to deaden sounds.

--Install sound-absorbing ceiling tile in the kitchen. Wood cabinets will vibrate less than metal ones. --Use foam pad under

blenders and mixers. —Use insulation and

vibration mounts when installing dishwashers.

-Install washing machines in the same room with heating and cooling equipment, preferably in an enclosed space.

-Remember that a handpowered lawnmower does the job and gives you exercise, too. If you use a power mower, operate it at reasonable hours.

-Use a headset when you are the only one interested in listening to the hi-fi. Also, keep the volume down.

--Place window air conditioners where their hum can help mask objectionable noises. Avoid locating them next to your neighbor's bedroom.

-Be aware that children's toys need not make intensive or explosive sounds. Some can cause permanent ear injury, in addition to getting on your nerves.

--Compare the noise outputs of different makes of an appliance before making your selection.

Original Decor In The Bath

Something decoratively different in the bathroom may be what's needed to provide some freshness and catch the feeling of a bright new season. Since bathrooms are generally small, making something original can be inexpensive and take little time.

With a sewing machine

and washable fabric coordinates, you can make your own shower curtains, window curtains, and accessories. Perhaps you'll choose an Oriental print, bright flowers, pastels or deep tones and textured treatments.

Shop around first and find fabrics you like before you decide on the new look for your bathroom. Planning is part of the fun. If you can, get samples to compare with towel colors and other accessories you already have.

For extra luxury, create a floor length shower curtain. And make a window treatment of shades, cafes or tiebacks to match or pick up a coordianate color. A plain plastic liner will protect the fabric curtain and keep water inside the shower or tub.

To personalize and dress up the room, cut out portions of the fabric design and applique it on solid color towels. You can easily do this by machine – using a zigsag stitch.

Use additional pieces of fabric to trim shelves and the laundry hamper, or as paste-on appliques for the waste basket and tissue box.

You can decorate plain walls by pasting on fabric designs, then painting with clear polyurethane to make the result as washable as any paint or wallpaper.

When creating a new look in the bathroom, try out different ideas such as putting pattern on the ceiling and on the back of the door. To prevent any possible shrinkage when using fabric, remember to launder it before cutting. This is particularly important when you are using fabric to applique on another item. If the applique should shrink then the decorator result will become puckered.

When your new bathroom modern-day insulation, look is complete, keep the extra heat makes the new accessories bright and refrigerator work harder fresh with regular washings. and longer.

326 Willow Street Pike

Willow Street, Pa.

Ph. 717-464-2951

Warfel Barber

Shop Build.

TAX COUNSELLING

BOOKKEEPING SYSTEMS

DATA PROCESSING SERVICES

PERSONAL FINANCIAL PLANNING

HAROLD H. GREIDER

BUSINESS CONSULTANT

Individual, Farms, Small Business

PLEASE CALL FOR AN APPOINTMENT

Homemaker's Hints Your refrigerator runs 24

hours a day all year long. Wise use of this appliance can conserve electricity. To add years to your refrigerator's working life and make it perform efficiently and economically, follow these guidelines:

- Never allow frost to build up inside a refrigerator. The ice may look cold but it cuts down on the refrigerator's cooling capacity, makes it run longer and harder and uses more electricity.

- Check the door gaskets that seal the cold air in and the warm air out. Worn, cracked or loose gaskets should be replaced. A good test of a gasket's condition is to close the door on a piece of paper. If the paper pulls out easily, your're losing cold air and you should have the gasket replaced.

- Cool hot foods before storing in the refrigerator or freezer unless the warm food is highly susceptible to spoilage and requires immediate refrigeration. Additional heat puts an extra burden on the cooling system.

- Keep foods inside your refrigerator in specially designed food storage containers. Paper bags and store wrapping act as insulation and it takes longer to cool the food stored inside these wrappings.

-For proper cooling, keep the food storage section set at 42 degrees. Use a thermometer to determine the right number setting on your refrigerator control dial.

- When planning a new kitchen or remodeling an older one, make sure the refrigerator isn't next to a heat source such as a radiator, hot air vent or dishwasher. Even with good modern-day insulation, extra heat makes the refrigerator work harder

Tax

Preparation

Storing Nuts Nuts are rich in fat, keep

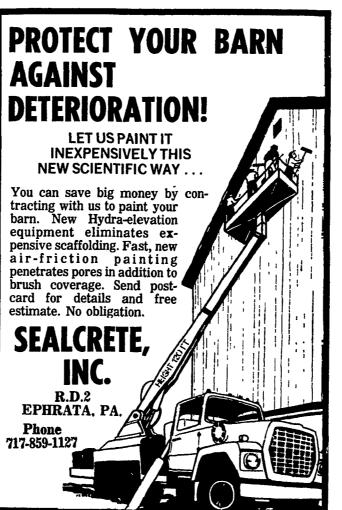
them fresh, crisp and the natural oils from becoming rancid. To maintain quality

keep them cold and covered. They'll keep for several months in your refrigerator and almost a year in the freezer.









For 1974 there are more reasons than ever before why "Nothing runs like a Deere." Select from seven great new machines — 292 to 440cc's. JDX Series feature the new John Deere weight-transfer slide-rail suspension system that provides better traction and faster acceleration. The 300, 400, 500, and 600 Snowmobiles feature the proven bogie-wheel suspension that smooths out rough, washboard trails. Stop in our store and we'll give you a lot more reasons why "Nothing runs like a Deere."



Buy any John Deere Snowmobile now and get a lot of peak-season use.

SPECIAL NEW TERMS Buy now with small amount down and monthly payments. No finance charges until Sept. 1, 1974.

LANDI: SRC	S. INC.	A. B. C. GRO	DFF, INC.
Lancaster	393-3906	New Holland	354-4191
M. S. YEARSLEY & SONS		SHOTZBERGER'S	
West Chester 696-2990		Elm 665-2141	
West onester 090-2990		ADAMSTOWN EQUIPMENT	
WENGER IMPLEMENT, INC.		INC.	

The Buck

NT, INC. II 284-4141 Mohnton, Ri (near Ada

INC. Mohnton, RD2, Pa 19540 (near Adamstown) Phone (215) 484-4391