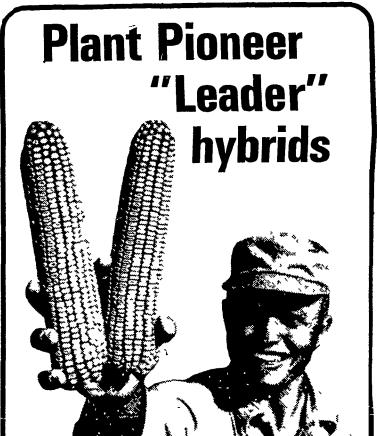
Owner - Name	Breed	Age	Days	Milk	Test	Fat
	(Continue	d From		5)		
Hiram S. Aungst			40 0	- 1		
Cleo	RH	9-9	305	16,351	4.1	678
Gem	RH	4-5	305	18,242	3.6	664
Edgefield Farms				-		
Cora	RH	4-3	305	18,392	3.7	677
Ezra M. Martin						
Jemima	$\mathbf{R}\mathbf{H}$	7-7	305	17,343	3.9	677
Ben S. Stoltzfus						
Blossom	RH	4-5	305	14,893	4.5	675
J. Z. Nolt						
< Be Bee	RH	3-7	305	18,236	3.7	674
Eli W. Breneman						
Lucy	RH	8-2	302	17,891	3.8	674
Melvin R. Stoltzfu						
Viv	GrH	8-5	305	19,472	3.5	672
Samuel S. Stoltzfu						
Grade	GrH	7-7	305	18,075	3.7	672
Martin H. Good	DU					-
Helen	RH	4-8	305	16,772	4.0	671
Edward S. Glick	-		0.05	45 450		
Molly	RH	7- <del>9</del>	305	17,678	3.8	669
N. Gerhart & L. V		- 0	007	15.000	4.0	000
54	RH	5-2	297	15,673	4.3	667
15 I. Marriani, Enarc	GrH	3-9	305	18,465	3.5	653
J. Mowery Frey	RH	5-8	305	90.174	0 9	666
Maid		0-0	303	20,174	3.3	000
Henry & Paul Ma	RH	3-5	305	17,606	3.8	666
Jean Le	1111	3-9	202	17,000	0.0	000
John J. Lapp	RH	7.9	305	15,939	4.2	666
Princes		7-2	200	10,909	4.2	000
Raymond & Louis	RG	9-4	305	13,663	4.9	665
Kelly_ Arlene	RG	5- <u>4</u> 4-4	305	12,912	5.1	655
David S. Smucker		4-4	000	12,312	0.1	000
Roeland	RH	6-9	305	18,957	3.5	657
James D. Shertze		0-5	000	10,557	0.0	001
Deb	RH	6-1	267	15,235	4.3	657
James R. Esbensh		0-1	201	10,200	1.0	
-	aue ≯RH	7-5	305	15,569	4.2	656
Princes Clarence S. Hilshe		(-J	000	10,000		
Hon	RH	5-3	305	17,850	3.7	655
Edwin J. Landis			300	11,000	•••	
Benita	GrH	5-4	295	18,565	3.5	653
Harvey R. Fergus		•••		,000		
Jost	RG	7-4	305	11,172	5.8	651
	2004					



### **DHIA Monthly Reports**

#### HIGH DAILY BUTTERFAT AVERAGES Davs

Name	Breed	On Test	No. Cows	Cow Days In Milk	Milk Lbs.	% Test	Fat Lbs.
John P.	Lapp						
	R&GrH	28	30.4	96.4	<b>51.6</b>	3.9	2.00
Curtis I	E. Akers						
	R&GrH	33	55.4	91.4	48.3	3.9	1.89
John Or	mar Stoltzfu	s					
	R&GrH	27	32.4	85.1	48.2	3.8	1.83
	K. Stoltzfus						
	R&GrH	20	30.2	87.4	44.2	4.1	1.82
Lloyd V							1 50
	R&GrH	32	53.4	87.6	43.1	4.1	1.78
Carl G.	-	~-			40.0	4.0	1 75
	RH	27	34.0	94.4	43.6	4.0	1.75
J. MOW	ery Frey Jr.		FD 9	94 5	41.9	4.2	1.74
	RH	28	59.3	84.5	41.9	4.2	1.74
	5. Beiler R&GrH	32	39.3	88.5	42.4	41	1.74
		34	09.0	00.0	74.7	11	1.11
	ery Frey R&GrH	33	41.3	85.2	45.0	3.8	1.72
	1 L. Siegrist		41.0	00.2	10.0	0.0	
	GrH	31	39.3	87.5	51.9	3.3	1.72
John S.		U.	0010	0.10			
001111 0.	RH	29	36.0	81.1	39.4	4.3	1.71
James	A. Newcome	r					
••••••	RH	29	26.9	87.9	45.1	3.7	1.69
Titus B	. Stoner						
	R&GrH	32	26.8	96.0	45.1	3.7	1.68
Harold	G. Shelly						
	Mix	31	42.0	96.1	46.4	3.6	1.67

## Farm Economy **Improves Some**

Higher prices for eggs, hogs, corn, cattle, celery, soybeans, wheat and calves more than offset lower prices for lettuce, tomatoes, oranges, green peppers and broilers to boost the Index of Prices Received by Farmers two points (two per cent) to 116 during the month ended December 15.

The index was 12 points (12 per cent) above a year earlier.

\* Meanwhile, the Index of Prices Paid by Farmers advanced one point (one per cent) to 122. This index was six points (five per cent) above a year earlier.

With Prices Received up two points and Prices Paid up one, the Ratio of Prices Paid to the Prices Received moved up one point to 95. It had been 90 a year ago,

Under the old system, Parity Ratio moved up one point to 71. It had been 66 a year ago.

# **USDA Recommends 1972 Turkey Levels**

Turkey growers should limit any increase in production in 1972 to 1.5 per cent over 1971 levels, U.S. Department of the Agriculture recommends in its "1972 Turkey Marketing Guide."

This recommendation should be accomplished, USDA said, by reducting production in the first half of 1972 to a level of 10 per cent below that prevailing in the same period in 1971 and increasing production by 4 per cent in the second half of the year.

This change in the production pattern would avoid a pricedepressing build-up of turkeys in cold storage at the beginning of the main marketing season.

To meet the recommended level of production, the guide recommends that one per cent fewer turkey breeder hens be kept for producing hatching eggs than in 1971.


The "1972 Turkey Marketing Guide" continues a series of annual guides for the turkey industry. The guides, published by USDA's Consumer and Marketing Service, aim to aid both turkey industry and consumers by recommedniing levels of production, which, considering demand, are likely to result in stable and reasonable prices.

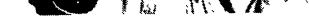
Copies of the "1972 Turkey Marketing Guide," PMG-24, will be available soon from the Information Division, Consumer and Marketing Service, U. S. Department of Agriculture, Washington, D.C. 20250.

#### **Stauffer Gets Post**

The Eastern Meinonite Board of Missions and Charities, Salunga, recently named Leon Stauffer, 25 Brandt Blvd., Salunga, to the new administrative position of Associate General Secretary.

Assigned for one year to the post, Stauffer will assist General Secretary Ira Buckwalter in his duties.





3518 Most outstanding yielder in its maturity. Excellent combiner.

3306 Top yielder of quality corn.

3369 A Frequently 10 to 20 bushels per acre better than other corns.

Sold by your Pioneer man



Pioneer is a brand name, numbers identify varieties. @Reg. trademark of Pioneer Hi-Bred International, Inc., Des Moines, Iowa, U.S.A.

<text><text><text><section-header><section-header><section-header>