## Pa. Plants Show Increase In **Dairy Product Manufacture**

m ilion pounds of milk (on a percent from 1968 Production was used by Pennsylvania dairy ery butter, 16 236,000 pounds, up other frozen products was the 15 percent; Swiss cheese, 5,744, largest user and accounted for 000 pounds, unchanged; cream 1 174 million pounds or 58 per-cheese, 3,005,000 pounds, down cent Creamery butter was the 18 percent and creamed cottage cent largest user, with 361 mil- cheese, 46,594,000 pounds, up 24 lion pounds or 18 percent. In percent and the second highest 1966, 60 percent of the whole of record Unsweetened conmilk equivalent used in the densed skim milk totaled 88,manufacture of dairy products 735,000 pounds, up 9 percent;

Keystone State totaled 728 mil- percent. Dry skim milk produchon gallons, an increase of 5 tion at 33,147,000 pounds was percent from 1967 and the down 3 percent from 1967. largest output since 1961 Ice 51 Percent Of Nation's Milk Used milk production continued to climb upward and at 142 million gallons was 9 percent above a year earlier Production of

#### Have You Heard?

(Continued from Page 17)

shelves for convenient single row sto: age Store heavy items on bottom

shelves In the linen closet store sheets, p. lowcases, and towels so you can cheese other than cheddar, use them in rotation Then all Italian cheese, total cheese they ll have a chance to wear (excluding full-skim American

bedroom isn't feasible, see daily products except milk sherthrough plastic bags and boxes bet for some things help organize clutter

ideal for small drawers

ly and keep the house in order Iowa, California, and New York so you'll be proud of it

During 1968 a total of 2010 milk sherbet was 3,052 000, up 5 whole milk equivalent basis) of other major items was creamplants for the manufacture of 3 percent; Italian varieties of dany products Ice cream and cheese, 7,426,000 pounds, down was for ice cream and 15 per- unsweetened condensed whole cent for the production of but- milk, 30,662,000 pounds, up 22 percent and evaporated whole Ice cream production in the milk, 102,057,000 pounds, up 22


### In Manufacture Of Dairy Products

Manufactured dairy products utilized 51 percent of 1968 U S milk production - up slightly from the revised 1967 estimate. Net use of whole milk equivalent (based on milkfat content) was 594 billion pounds, down about 1 percent from 1967.

Production was at a record high in 1968 for, whole Ameriand cottage), cottage cheese (cuid and cleamed), diy whey, When built-in storage in the clude milk sugar, and all frozen

Wisconsin again led all States in milk used for making dairy Dividers and plastic boxes are products — 131 billion pounds or 22 p ercent of the total Other Plan to have company regular- 1 anking States were Minnesota,

(Continued on Page 23)



Strength, Performance, Dependability. You've got'em all with VAN DALE'S NEW TRAVELING BUNK FEEDER.

Van Dale's SCF-1400 is the traveling feeder to put you on the track to faster, more profitable operations. Automatically, it delivers up to 40 tons of silage per hour to bunks on a single chain, continuous "shuttle" service.

Feeder trough chain is No. 67 pintle (12,500 lb. strength) and drive chain is C-550 steel (average top strength of 10,000 lbs.). Interlocking, snap-together galvanized metal components reduce erection time as much as 50%. Suspended or floormounted, rails are mounted with Van Dale's exclusive clip-on brackets to provide extra-rigid support. Unit adapts to any feeding need in barn or out-of-doors,


## CALEB M. WENGER

R. D. 1. Drumore Center Quarryville, Pa. Phone 548-2116

VAN DALE

# TERRE HILL SILOS

## **MONOLITHIC & CONCRETE** STAVE SILOS



More Quality

More Strength

More Economy

Silos

Silage Distributors


Bunk Feeders

L SILO

TERRE HILL, PA.

Phone 445-3911

**SINCE 1927** 



Copies of LANCASTER FARMING are not always easy to find — they are not sold on newsstands — and perhaps some of your friends may not be acquainted with our weekly service.

We'll be glad to send, without charge, several copies of LAN-CASTER FARMING to your friends or business associates. Just write their names and addresses below — (You'll be doing both them and us a favor!)

Street Address & R. D.

Street Address & R. D.

City, State and Zip Code

City, State and Zip Code

(You are not limited to two names. Use separate sheet for additional names.)

Your Name

Addı ess

CHECK here if you prefer to send a Year's (52 issues) GIFT subscription for \$2 each (\$3 each outside of Lancaster County) to your friends listed above. If so \$.... enclosed, or

Bill me later.

Please mail this form to:



P. O. BOX 266

LITITZ, PENNA.